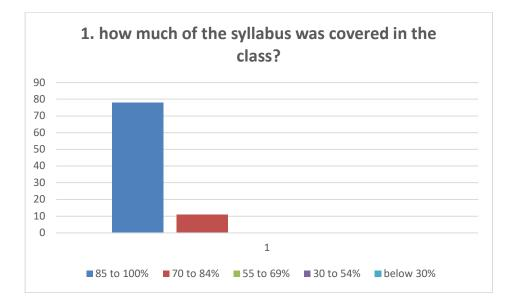
STUDENT SATISFATION SURVEY(2017-18)

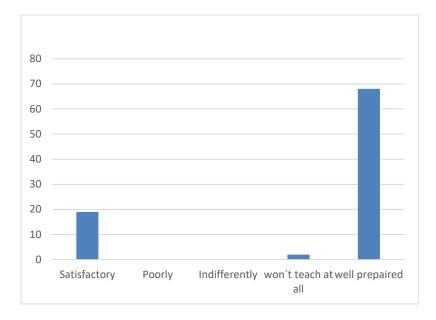
(Commerce Department)

89 RESPONSES

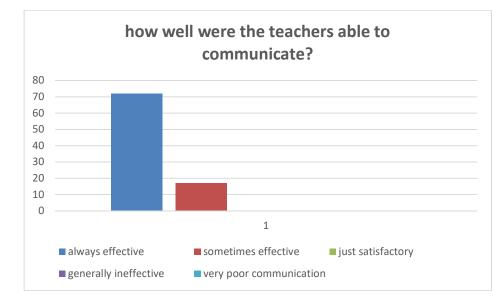
1. how much of the syllabus was covered in the class?	
85 to 100%	78
70 to 84%	11
55 to 69%	-
30 to 54%	-
below 30%	-



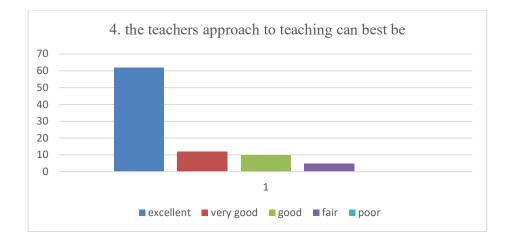
2. how well did the teachers prepare for the classes?	
Satisfactory	19
Poorly	-
Indifferently	-
won`t teach at all	2
well prepaired	68



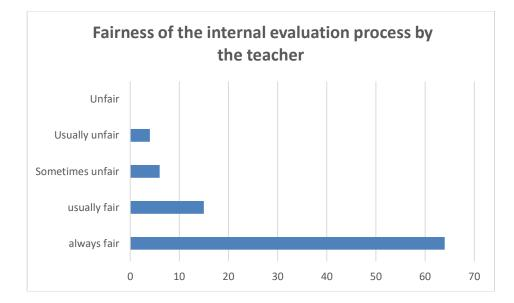
3. how well were the teachers able to communicate?	
always effective	72
sometimes effective	17
just satisfactory	-
generally ineffective	-
very poor communication	-



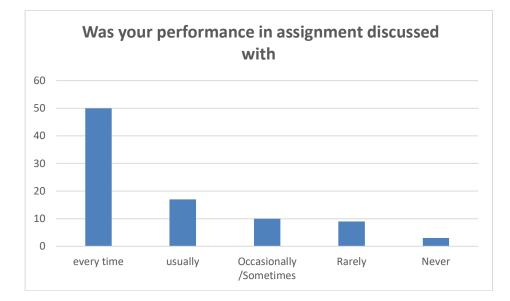
4. the teachers approach to teaching can best be	
excellent	62
very good	12
good	10
fair	5
poor	-



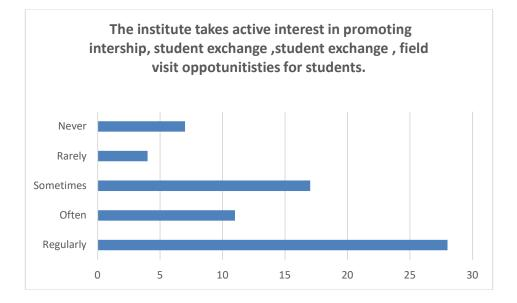
5. Fairness of the internal evaluation process by the teacher	
always fair	64
usually fair	15
Sometimes unfair	6
Usually unfair	4
Unfair	-



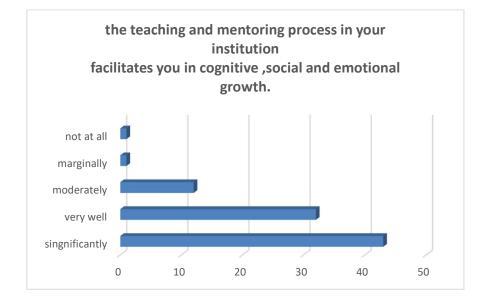
6. was your performance in assignment discussed with	
every time	50
usually	17
Occasionally /Sometimes	10
Rarely	9
Never	3



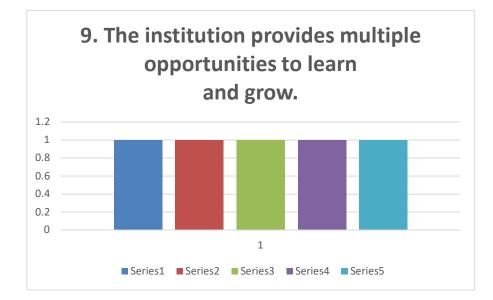
7. The institute takes active interest in promoting intership, student exchange ,student exchange , field visit oppotunitisties for students.	
Regularly	28
Often	11
Sometimes	17
Rarely	4
Never	7



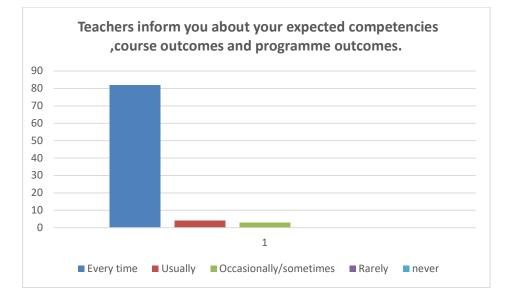
8. the teaching and mentoring process in your institution facilitates you in cognitive ,social and emotional growth.	
singnificantly	43
very well	32
moderately	12
marginally	1
not at all	1



9. The institution provides multiple opportunities to learn and grow.	
strongly agree	58
agree	29
neutral	02
Disagree	-
Strongly disagree	-



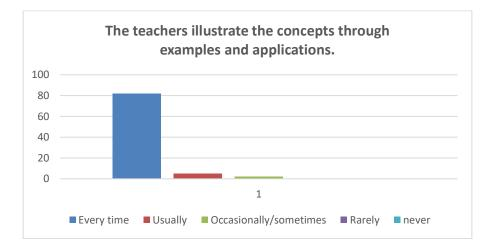
10. Teachers inform you about your expected competencies ,course outcomes and programme outcomes.		
Every time	82	
Usually	4	
Occasionally/sometimes	3	
Rarely	-	
never	-	



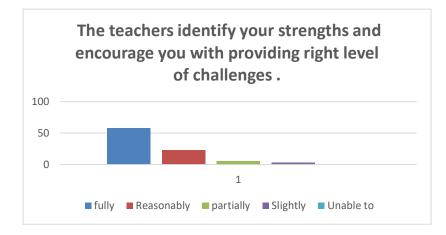
11. your mentor does a necessary follow-up with an assigned task to you.	
Every time	48
Usually	21
Occasionally/sometimes	12
Rarely	6
I don`t have a mentor	2



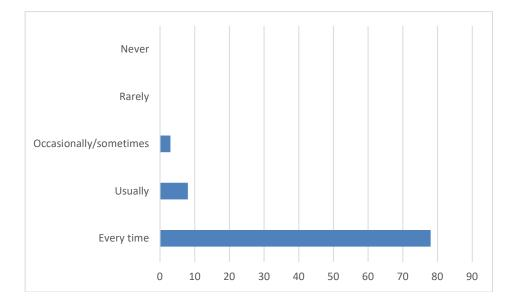
12. The teachers illustrate the concepts through examples and applications.	
Every time	82
Usually	5
Occasionally/sometimes	2
Rarely	
never	



13. The teachers identify your strengths and encourage you with providing right level of challenges .	
fully	58
Reasonably	23
partially	5
Slightly	3
Unable to	-



14. Teachers are able to identify your weaknesses and help you to overcome them.	
Every time	78
Usually	08
Occasionally/sometimes	03
Rarely	-
Never	

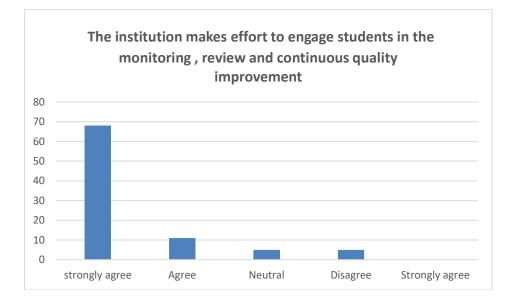


15. The institution makes effort to engage students in the monitoring , review and continuous quality improvement

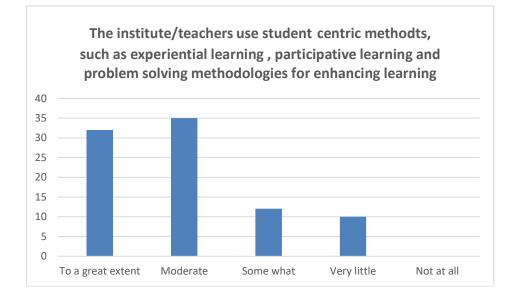
68

strongly agree

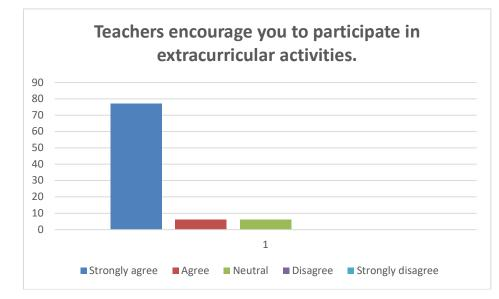
Agree	11
Neutral	5
Disagree	5
Strongly agree	0



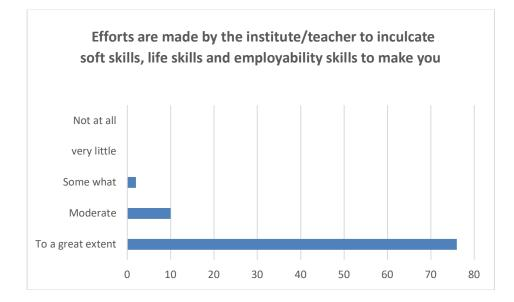
16. The institute/teachers use student centric methodts, such as experiential learning , participative learning and problem solving methodologies for enhancing learning	
To a great extent	32
Moderate	35
Some what	12
Very little	10
Not at all	0



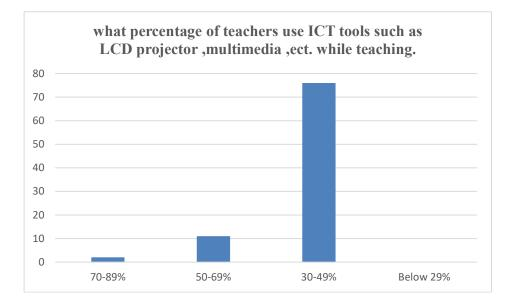
17. Teachers encourage you to participate in extracurricular activities.	
Strongly agree	77
Agree	6
Neutral	6
Disagree	-
Strongly disagree	-



18 . Efforts are made by the institute/teacher to inculcate soft skills, life skills and employability skills to make you		
To a great extent	76	
Moderate	10	
Some what	2	
very little	-	
Not at all	-	



19. what percentage of teachers use ICT tools such as LCD projector ,multimedia ,ect. while teaching.	
Above 90%	-
70-89%	2
50-69%	11
30-49%	76
Below 29%	-



20 . the overall quality of teaching-learning process in your institute is very good.	
Strongly agree	69
Agree	15
Neutral	5
Disagree	_
Strongly disagree	-

