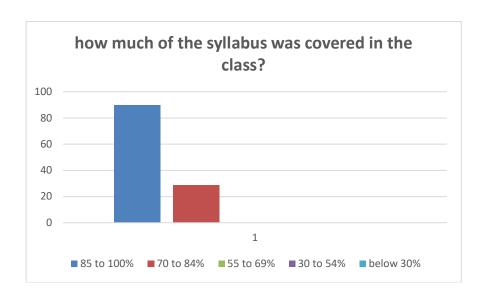
## STUDENT SATISFATION SURVEY(2018-19)

(Commerce Department)

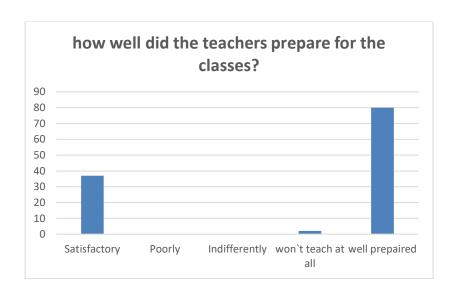
119

RESPONSE

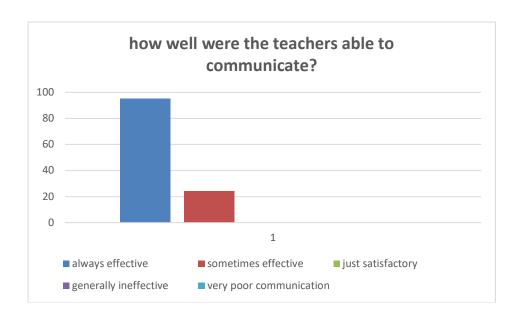
1. how much of the syllabus was covered in the class?	
85 to 100%	90
70 to 84%	29
55 to 69%	-
30 to 54%	-
below 30%	-



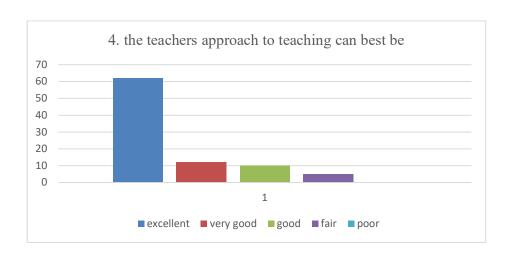
2. how well did the teachers prepare for the classes?	
Satisfactory	37
Poorly	-
Indifferently	-
won`t teach at all	2
well prepaired	80



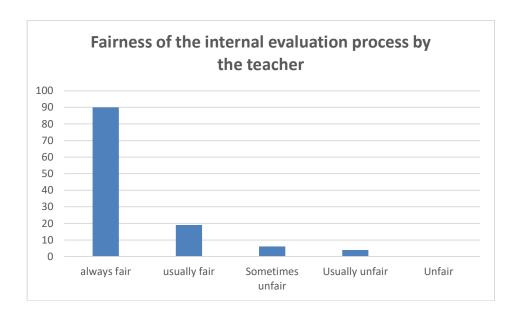
3. how well were the teachers able to communicate?	
95	
24	
-	
-	
-	



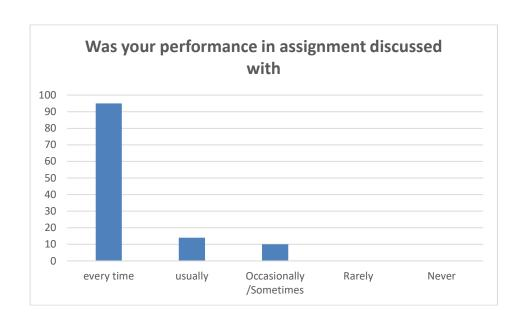
4. the teachers approach to teaching can best be	
excellent	70
very good	25
good	19
fair	5
poor	-



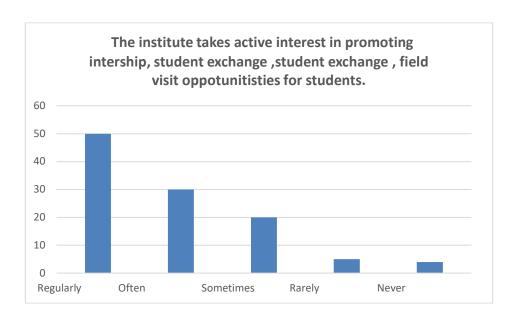
5. Fairness of the internal evaluation process by the teacher	
always fair	90
usually fair	19
Sometimes unfair	6
Usually unfair	4
Unfair	-



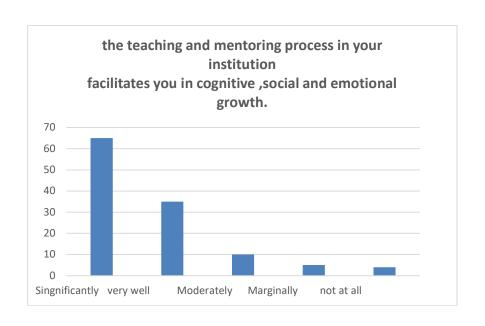
6. Was your performance in assignment discussed with	
every time	95
usually	14
Occasionally /Sometimes	10
Rarely	-
Never	-



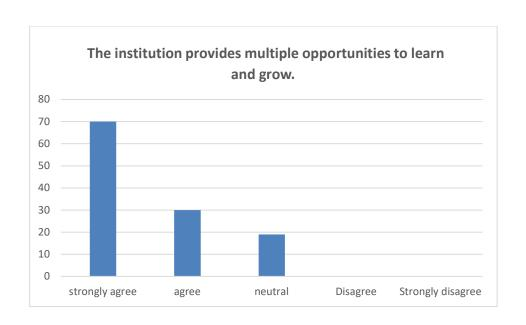
7. The institute takes active interest in promoting intership, student exchange ,student exchange , field visit oppotunitisties for students.	
Regularly	60
Often	40
Sometimes	10
Rarely	5
Never	4



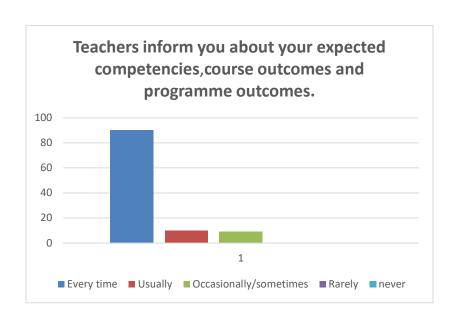
8. the teaching and mentoring process in your institution facilitates you in cognitive ,social and emotional growth.	
Singnificantly	65
very well	35
Moderately	10
Marginally	5
not at all	4



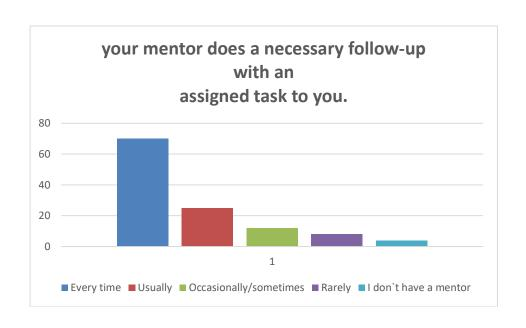
9. The institution provides multiple opportunities to learn	
and grow.	
strongly agree	70
agree	30
neutral	19
Disagree	-
Strongly disagree	-



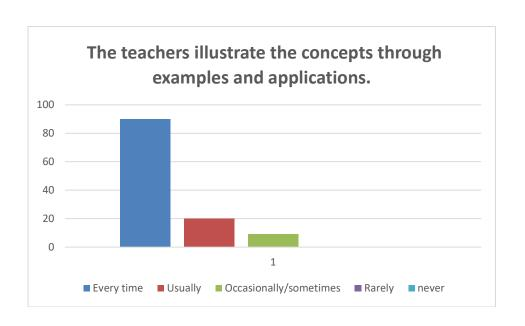
10. Teachers inform you about your expected competencies, course outcomes and programme outcomes.	
Every time	90
Usually	10
Occasionally/sometimes	9
Rarely	-
never	-



11. your mentor does a necessary follow-up with an assigned task to you.	
Every time	70
Usually	25
Occasionally/sometimes	12
Rarely	8
I don`t have a mentor	4

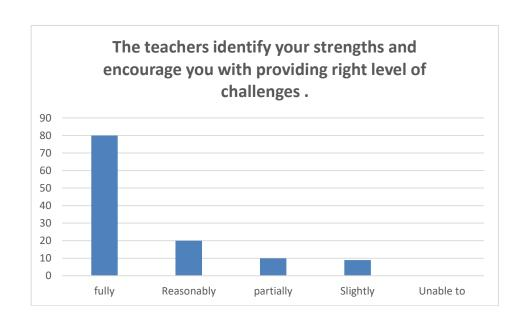


12. The teachers illustrate the concepts through examples and applications.	
Every time	90
Usually	20
Occasionally/sometimes	9
Rarely	
never	_

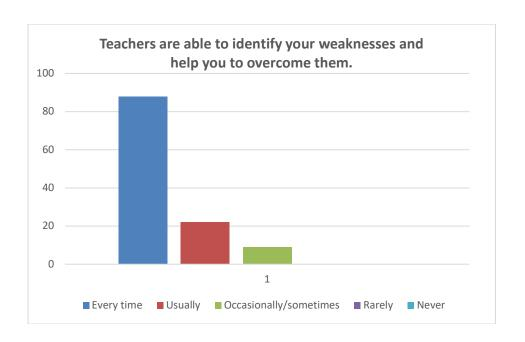


## 13. The teachers identify your strengths and encourage you with providing right level of challenges .

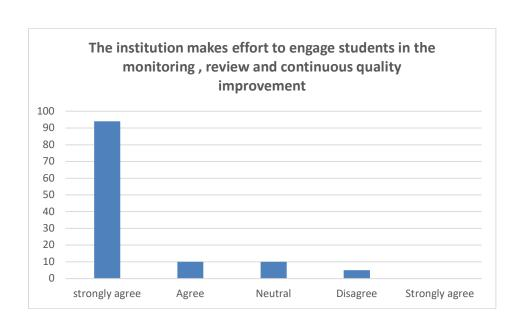
fully	80
Reasonably	20
partially	10
Slightly	9
Unable to	-



14. Teachers are able to identify your weaknesses and help you to overcome them.	
Usually	22
Occasionally/sometimes	09
Rarely	-
Never	_

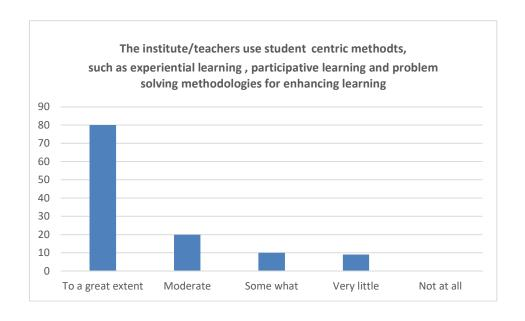


15. The institution makes effort to engage students in the monitoring , review and continuous quality improvement	
strongly agree	94
Agree	10
Neutral	10
Disagree	5
Strongly agree	0

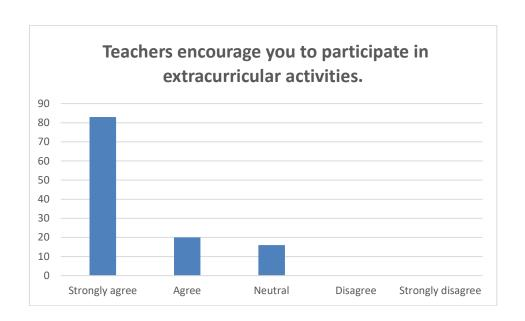


16. The institute/teachers use student centric methodts,
such as experiential learning, participative learning and
problem solving methodologies for enhancing learning

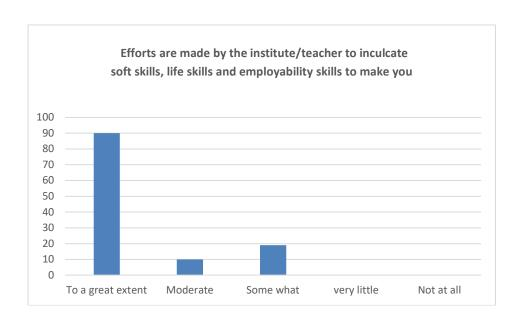
To a great extent	80
Moderate	20
Some what	10
Very little	9
Not at all	0



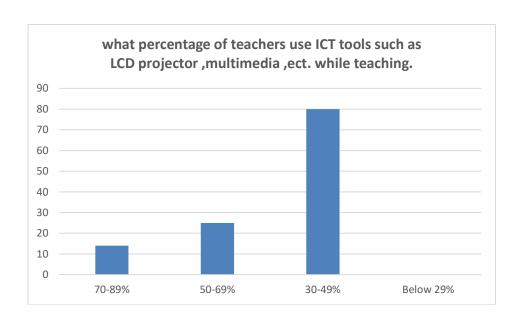
17. Teachers encourage you to participate in extracurricular activities.	
Strongly agree	83
Agree	20
Neutral	16
Disagree	-
Strongly disagree	-



18 . Efforts are made by the institute/teacher to inculcate soft skills, life skills and employability skills to make you	
To a great extent	90
Moderate	10
Some what	19
very little	-
Not at all	-



19. what percentage of teachers use ICT tools such as LCD projector ,multimedia ,ect. while teaching.	
Above 90%	-
70-89%	14
50-69%	25
30-49%	80
Below 29%	-



20 . the overall quality of teaching-learning process in your institute is very good.	
Strongly agree	80
Agree	24
Neutral	15
Disagree	_
Strongly disagree	-

